



Compact wall-hung WC pan 48.5 x 36.5 cm

18560W



Collection: REACH

Finish*:



Main features:



Features

- Dimensions: 48.5 x 36.5
- Material: Ceramic
- Installation solution for small spaces
- Ergonomic seat and metal hinges E70009 or optional slow-close seat E70011
- Closed glaze rim

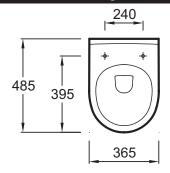
- Weight: 17.6 kg
- Installation: Wall-hung
- Smooth siphon for perfect upkeep
- Contemporary design

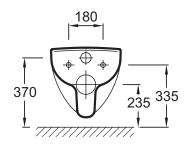
Optional products

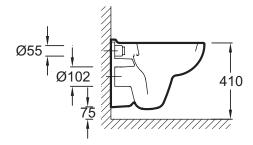
• E70009: WC seat with metal hinges

• E70011: WC seat with slow-close and metal hinges removable for easy maintenance

Technical drawing







Product Specification: Compact wall-hung WC pan 48.5 x 36.5 cm. 18560W. Collection: REACH. Dimensions: 48.5 x 36.5. Weight: 17.6 kg. Material: Ceramic. Installation: Wall-hung. Installation solution for small spaces. Smooth siphon for perfect upkeep. Ergonomic seat and metal hinges E70009 or optional slow-close seat E70011. Contemporary design. Closed glaze rim.