



# Compact handwash basin, 50 x 22 cm

18556W-L



**Collection: REACH** 

Finish\*:



Main features:



#### **Features**

- Dimensions: 50 x 22 cm
- Material: Ceramic
- Faucet drilling: 1 left faucet hole

- Weight: 7.4 kg
- Installation: Self-supporting or can be mounted on a specific cabinet
- Chromed overflow cap

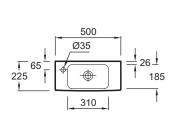
### **Required products**

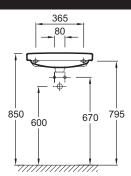
• 4034W: Base unit 48.5 cm

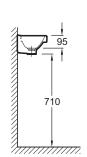
### **Optional products**

• E4721: Towel rail

# **Technical drawing**







Product Specification: Compact handwash basin,  $50 \times 22 \text{ cm}$ . 18556W-L. Collection: REACH. Dimensions:  $50 \times 22 \text{ cm}$ . Weight: 7.4 kg. Material: Ceramic. Installation: Self-supporting or can be mounted on a specific cabinet. Faucet drilling: 1 left faucet hole. Chromed overflow cap.